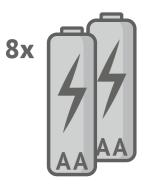
## WHAT DO YOU STILL NEED?

- 8x type LR6 (AA) 1.5 V batteries or equivalent NiMH rechargeable batteries
- SD card, class 10





## MINOX GmbH

Walter-Zapp-Str. 4 · 35578 Wetzlar · Germany
Tel. +49 (0) 6441/917-0 · Fax +49 (0) 6441/917-612
info@minox.com · www.minox.com



USG DIC 460, EN, 10/2019




## **SCOPE OF DELIVERY**

- 1 MINOX DTC 460 Trail Cam
- 2 | Front panel
- **3** 2x mounting straps
- 4 USB cable
- 5 | Wall mount
- 6 | This Quick Start Guide
- **7** | Safety instructions

### WHAT IS WHAT?

- 1 | Controls display
- 2 | Battery compartments
- **3** SD card slot
- 4 | Operation mode switch



### LET'S GO!

#### 1 | Preparation

- a | Carefully remove the front panel from the front of the camera housing.
- **b** | Remove the battery magazines and insert 4 batteries into each magazine.
- **c** | Insert the battery magazines into the camera.
- **d** | Insert the SD card into its slot.

### 2 | Set date and time

- a | Push the MENU button.
- **b** I Scroll down to Date and Time.
- c | Push the OK button.
- **d** | Using the "Up" and "Down" buttons, set the desired values.
- e | Push OK to verify.

#### 3 | Setting the camera mode (Photo/Video)

- a I Push the MENU button.
- **b** | Scroll down to Mode.
- c | Using the "Up" and "Down" buttons, set the desired mode.
- **d** | Push **OK** to verify.

#### 4 | Turning the camera on

- **a** | Mount and position the camera at the desired location.
- **b** | Turn the main switch to ON.
- **c** | Using gentle pressure, attach the front panel to the front of the camera.

All setting options can be found at www.minox.com -> Support -> Downloads

# **RELIABLE OBSERVER**

## DTC 550 WiFi

Whether used as a photo trap at a food plot or game trail, or to observe nesting activities or even for property surveillance, this camera can do it all. With an extremely fast shutter release of just 0.4 seconds, the MINOX DTC 550 WiFi wildlife and surveillance camera hardly misses a single thing. Additionally, you can record HD videos with sound at resolutions of up to 1080p. At night, 42 black LEDs provide sufficient light to capture images. At a wavelength of 940 nm, they cannot be perceived by humans or animals, keeping the camera concealed at all times.








## **FEATURES**

- Convenient data transfer and control of camera system settings via WiFi connection and app
- Invisible IR flash with 15 meters range
- HD video resolution (1080p)
- Trigger release: 0.4 sec.
- Up to 9 photos per burst and videos up to 3 minutes length
- 2.4" color display
- Timer function
- Battery life up to 6 months
- Robust and weather-resistant polycarbonate housing
- Port for external power supply
- Splashproof according to IP54



# **SMART MULTI-TALENT**

## **DTC 1200**

Unlimited photos, cloud storage, operation via app, GPS transmitter - what more do you want? With the DTC 1200, a trail camera with 4G transmission, MINOX is entering completely new territory. By implementing an innovative operating concept which includes a SIM card and user-friendly smartphone app, the cumbersome configuration of trail cameras with a transmission function is now a thing of the past. Always the optimal mobile network in all hunting grounds thanks to national roaming. And this with an unlimited number of images at a fixed monthly price. Also clever: the GPS function makes it possible to locate the camera at any time.





# MINOX MULTI-SIM CARD WITH UNLIMITED DATA VOLUME.

## **€ 14.99\* PER MONTH**

\*Current costs: € 14.99 per month (incl. VAT), monthly cancelable, price subject to change. Further information and current tarrif: minox.com/app-dtc1200





## **FEATURES**

- True 4G broadcast standard
- Innovative operating concept with SIM card (included)
- User-friendly app to receive photos sent from camera
- With national roaming, always connected to the best mobile network in all hunting grounds
- Unlimited number of photos at a flat monthly fee
- Data storage in Germany
- 60 LEDs with 940 nm for a range up to 20 m
- Shutter release 0.6 sec.
- Photo resolution up to max. 20 MP
- GPS function to locate camera's exact location
- Battery magazine for easy change of batteries

# **HIGH-TECH IN DISGUISE**

## **DTC 460**

Conspicuously inconspicuous, the new DTC 460 wildlife and observation camera blends in perfectly with its surroundings. Once you have attached the photo trap to a tree, it becomes one with the bark structure and is hardly recognizable. In use, it boasts of state-of-the-art electronics optimized for outstanding nighttime operation, and innovative Hi-Beam LEDs for photo and video sequences in all light conditions. The practical bar magazines make it easy to change batteries - even with clammy fingers in cold and wet temperatures. Optionally, the front panels can be easily replaced so that you can adapt your master of disguise to the environment.



\*3 optional front panels for the perfect disguise in the wilderness.

### **FEATURES**

- Interchangeable front panels to adapt to various surroundings.

  One front panel with a rough bark pattern is included in delivery
- Bar magazines for quick battery changes
- Slim housing only approx. 34 mm deep
- Data storage on SD/SDHC card up to max. 32 GB
- Shutter release 0.7 sec.
- Photo resolution up to max. 12 MP